

ACE Enrolled Nurse Applicant Guide



Contents

Overview	4
How it works	4
Part One: The Application Process	5
Applicants	5
Eligibility	5
How ACE Enrolled Nurse Works	6
Apply	6
Interview & Assessments	6
Job Offers	6
How to Apply	7
Applying to Primary Health Care Positions	7
Applying to Aged Residential Care Positions	7
Applying to Private Health Sector Positions	7
Applying to the Voluntary Bonding Scheme	7
ACE Enrolled Nurse Process Overview	9
	9
Part Two: ACE Application Step-by-Step Guide	10
The Ace Process	10
Navigation	10
Register and Create your Profile	11
Register	11
Create Profile	12
Start Your Application	13
Eligibility for ACE Enrolled Nurse	14
Personal Details	15
Education	17
	17
Academic Transcripts	18
Clinical Placement	18
Clinical Experience	18
Declaration	19
ACE Preferences	20
Employer Preferences	20
Practice Settings	20
Documentation	22
Identification and Citizenship Documents	22
Academic Transcripts	22
Cover Letters	22



CV or Resume	23
Referee Reports	25
Submit	28
Standardised Reference Check Form	29
Workforce Questionnaire	30
Consent	31
Complete Application	32
Part Three: What Happens After Applications Close	33
Employer Interviews and Selection	33
Useful Links & Information	34



Introduction

There are three parts to this guide book

Part One: The application process.

Part Two: A step-by-step guide to completing the application online.

Part Three: What happens after applications close?

ACE recommends you to regularly visit our <u>Facebook Page</u> to view important updates. You can also see other applicants' questions and answers, or ask your own questions.

Alternatively, you can contact ACE on **0800 223 236** or <u>email</u> us. To ensure you are getting accurate information, it's always best to check with the ACE Centre!

Overview

The Advanced Choice of Employment (ACE) is the ONLY way to apply for an Enrolled Nurse Support into Practice Programe (ENSIPP) training programme in New Zealand.

ACE is a single application tool that allows graduate Enrolled Nurses throughout the country to put in one application which is then moved into a National Talent Pool that will be shared with all employers taking part in the process.

Please note that this is not the only way to find an enrolled nurse position. You are still able to apply for EN positions directly to DHBs and other employers via their career webpages or other job search sites such as Kiwi Health Jobs.

How it works

The ACE EN Process commences on 1 June 2020; with an initial one-off entry point for new graduate ENs to apply to participate in the process. After the launch, there will be specific entry points scheduled annually, when applicants may apply to enter the EN National Talent Pool. Entry points will align with annual State Exam dates, as summarised in the table below:

State Exam Date	Results Released	EN Applications Open	EN Applications Close	Annual Entry Point to the National EN Talent Pool
March	April	April	May	May
July	August	August	September	September

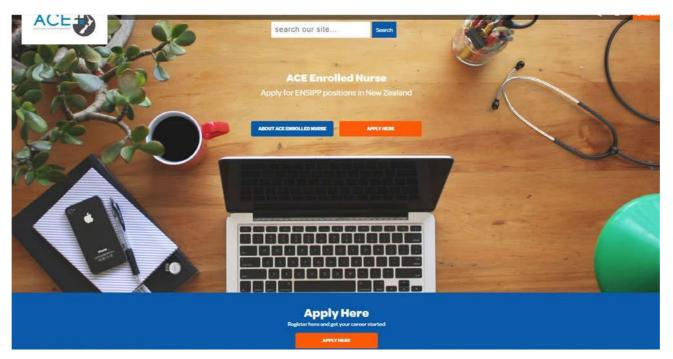
You have 4 weeks to submit your application to ACE for each entry point including cover letter(s), CV, citizenship documents and references. You will also select up to 5 employers that you would most like to work in, ranking them in preference order, AND you will list up to 5 practice setting areas you prefer.

ACE will then move your application to a National Talent Pool which will be shared with all employers taking part. Employers will assess applications, interview their preferred applicants and then send out offers to applicants.

If you have any questions throughout the ACE process you can find help via multiple avenues. You can visit the <u>ACE EN Website</u>, download the ACE Applicant Guide, ask questions on the <u>ACE Enrolled Nurse Facebook</u> page or contact the ACE consultant via <u>email</u> or via phone Monday - Friday between 8am - 4.30pm on **0800 223 236**.



Part One: The Application Process



Applicants

Prior to starting your application, it is recommended for you to read ALL the information in this guide. The first thing you should do is review the information available on the <u>ACE EN Website</u>.

After reviewing all the information on the ACE EN Website, you should be ready to start applying for an enrolled nurse position in an Enrolled Nurse Support into Practice Programme (ENSIPP) programme!

This entry programmes have been designed so graduate enrolled nurses can commence their careers in New Zealand. Candidates will be well-supported, safe, skilled and confident in their clinical practice.

Eligibility

To be eligible to apply to ACE for an ENSIPP position you must meet all of the following basic criteria

- 1. You must be either a New Zealand citizen or hold a Permanent Resident Visa; and
- 2. You must have completed a pre-registration nursing qualification in New Zealand approved by the Nursing Council of New Zealand (NCNZ) leading to registration as an Enrolled Nurse, and have passed the State Final exam no more than 2 years prior to starting on an ENSIPP programme; or
- 3. You must be in the final year of a pre-registration nursing qualification approved by the NCNZ leading to registration as an Enrolled Nurse, no longer than 24 months before starting on an ENSIPP programme; and
- 4. You must have not practised as a New Zealand Enrolled Nurse continuously (full time 0.8 FTE or more) for longer than six months before starting on the ENSIPP programme.

Enrolled Nurses who do not meet the ACE Enrolled Nurse eligibility criteria may want to consider applying directly to individual employers for positions outside the ACE Enrolled Nurse process. We recommend checking the Job Search page on the Kiwi Health Jobs website as a first point to see which employers may be looking for Enrolled Nurses; as well as checking the career web pages of each Health New Zealand district

For further information about Permanent Resident Visa's please click here.



How ACE Enrolled Nurse Works

The ACE Enrolled Nurse system is based off the ACE Registered Nurse process which has been used by employers to recruit new graduate registered nurses into NETP and NESP programmes since 2012. In addition, the ACE process has been used to recruit all medical school graduate doctors into the 20 Health New Zealand districts for the past 14 years.

Apply

The system will allow you to choose up to five employer locations where you are happy to work, and up to five specialties that you would like to work in and list these in order of your preference. ACE will then move your application to the National Talent Pool which all employers taking part in the process will have access to. Employers can then contact you directly anytime you are in the National Talent Pool and request you to attend an interview, assessment or selection process so you may be contacted by multiple employers. Applicants liaise directly with employers regarding interviews, assessments, job offers and start dates.

Interview & Assessments

During these interviews you will be able to make a better informed decision about your preferred employer. Employers will use the interview/selection process to decide if they wish to offer you a place on their ENSIPP programme. Following the interview process, employers will send out offers to applicants.

Job Offers

Offers are made and sent out at the discretion of the employer, so applicants should liaise with employers directly if they have any questions. Applicants should also make sure they accept or decline an offer within the deadline set by employers. After receiving offer acceptances, employers are required to advise ACE of all accepted and declined offers, and the practice setting successful applicants are employed in and these applicants will then be removed from the National Talent Pool.



How to Apply

- Register with ACE and complete your application by following the steps through the ACE application web site.
- Navigate to the "Preferences" section, follow instructions and choose your employers in order of preference.
- You will then need to choose your preference of Practice Setting (or specialty).

Applying to Primary Health Care Positions

Primary Health Care positions include the following:

- Practice Nursing
- Iwi Providers
- Pacific Providers
- Well Child Tamariki Ora providers (e.g. Plunket)
- Department of Corrections
- General Practice

As part of your application you will be asked to select up to 5 preferences of practice settings or specialties. Within the list of specialties available you will see a specific option available "Primary Health Care" and you should select this as one of your 5 preferences, in the order in which you would like to have your application considered.

In your covering letter you can give more detail about the exact primary care setting you would like to work in and employers will work with local primary health care providers to identify potential employment opportunities for new graduates.

During your interview with an employer you will be given an opportunity to discuss in more detail the exact practice settings available within that organisation and which of these you feel you are best suited to.

If primary health care providers advertise for new graduate enrolled nurse positions you can still apply for these directly to them, outside of the ACE process however, to be eligible to be placed onto an ENSIPP programme you must also be an ACE applicant.

Applying to Aged Residential Care Positions

As part of your application you will be asked to select up to five preferences of practice settings or specialties. Within the list of specialties available, you will see a specific option available "Aged Residential Care" and you should select this as one of your five preferences, in the order in which you would like to have your application considered.

In your covering letter you can give more detail about the exact aged residential care setting you would like to work in and employers will work with local aged residential care providers to identify potential employment opportunities for new graduates.

During your interview with an employer you will be given an opportunity to discuss in more detail the exact practice settings available within that organisation and which of these you feel you are best suited to.

If aged residential care providers advertise for new graduate enrolled nurse positions you can still apply for these directly to them, outside of the ACE process however, to be eligible to be placed onto an ENSIPP programme you must also be an ACE applicant.

Applying to Private Health Sector Positions

If you wish to work in a private surgical hospital, you will need to apply to the private surgical hospital directly.

Applying to the Voluntary Bonding Scheme

The Voluntary Bonding Scheme (VBS) is an incentive based payment scheme that has been introduced by the Government to reward enrolled nurse graduates who agree to work in hard-to-staff communities



and/or specialties. If you stay in a hard-to-staff community or specialty for a minimum of 3 and a maximum of 5 years, the VBS is worth \$2,833 per annum.

When thinking about your choice of employers and specialty area, you may want to consider the communities (Health NZ districts) and practice settings that are eligible for VBS.

For more information on the communities (Health NZ districts) and practice settings that are eligible for the Voluntary Bonding Scheme, visit the website https://www.tewhatuora.govt.nz/for-health-professionals/voluntary-bonding-scheme/the-voluntary-bonding-scheme

If you obtain a position in one of the hard-to-staff communities or practice settings, you will then be able to register for the VBS.



ACE Enrolled Nurse Process Overview

TAS Workforce Services - November 2019 sbout applicants participating in be generated on a quarterly and Successful applicants start work ACE will provide data to TAS for level summary information will Employers induct and onboard processes. Anonymised highsix-monthly basis to support monitoring of and reporting Falent Pool if they withdraw, Applicants exit the National successful applicants - as with employers, on dates National Talent Pool while monitoring and reporting Applicants remain in the decline an offer or their specified by employers. the ACE EN process. eligibility changes. Outcomes eligible. Advanced Choice of Employer (ACE) Nursing Process for Enrolled Nurses Eligible applicants move into the ool, and of any applicants who employers regarding interviews, **Enrolled Nurse Talent Pool and** applicants in the Talent Pool to Applicants liaise directly with Employers liaise directly with employment from the Talent Ongoing Enrolled Nurse Employers notify ACE of any assessments and job offers. remain there while eligible. ACE oversees the ongoing work through recruitment processes to fill vacancies. National Talent Pool National Talent Pool. decline offers. Entry to the National Talent Pool for Enrolled Nurses audits all complete applications carry out any pre-screening of ACE moves eligible applicants **Falent Pool and exits ineligible** Once applications close, ACE eligibility criteria. ACE will not into the ongoing EN National applicants except to assess to ensure they meet the Applications Close applicants. applicant information, managing the EN National Talent Pool, and new graduates to an EN position ACE EN Process will only employ odging an application using the ACE administers the application participating in the process by Applicants have four weeks to lodge a completed application process, facilitating employers' recruitment, selection, making Applicants are responsible for portal. This involves managing Employers participating in the Employers are responsible for online application portal; and information, documents and process using the ACE online registering their interest in secure electronic access to through the ACE EN process. the application submission employment decisions, and providing information to in an ENSIPP programme employment process for providing all necessary Applications Open via the website portal. successful applicants. finalising the formal support reporting. preferences. The following process will apply at each point of entry – with no interruption to the National Talent Pool. New Graduate Applicants ME9T gnishuM 30A Employers ACE an Enrolled Nurse apply via the ACE apply to enter the with annual State be created in July From June 2020 (EN) position in A National Talent Pool for ENs will points scheduled new graduates applying for an After June 2020, annually, when Talent Pool. Entr points will align **Enrolled Nurse** applicants may Support into Zealand must specific entry 2020 and will remain open there will be Exam dates. Programme programme across New **EN National** indefinitely. Overview Practice (ENSIPP) process.



Part Two: ACE Application Step-by-Step Guide

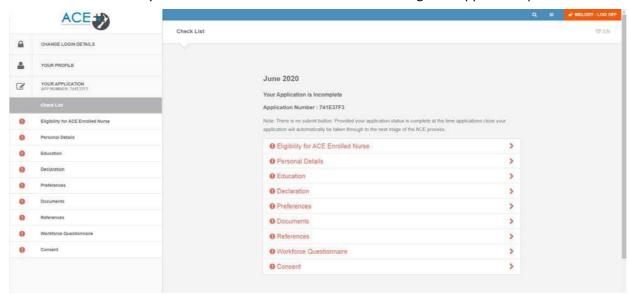
The Ace Process

The online ACE application process consists of the following

- 1. Register and Create Your profile
- 2. Eligibility for ACE Enrolled Nurse (confirm your eligibility for an ENSIPP position)
- 3. Personal details
- 4. Education
- 5. Declaration
- 6. Preferences
 - a. Employer
 - b. Practice Settings
- 7. Documents
 - a. Upload the following:
 - i. CV
 - ii. Cover Letter(s)
 - iii. Academic Transcript
 - iv. Citizenship and Immigration Status Documents
- 8. Downloads available
 - a. Template CV and cover letter
 - b. Applicant guide
- 9. References (nominate two referees and send reference requests)
- 10. Workforce/Diversity Questionnaire
- 11. Consent

Navigation

On the left hand side of your screen, you will see a number of links to the various pages. These are direct links to the sections and you can use these to move around and through the application process.

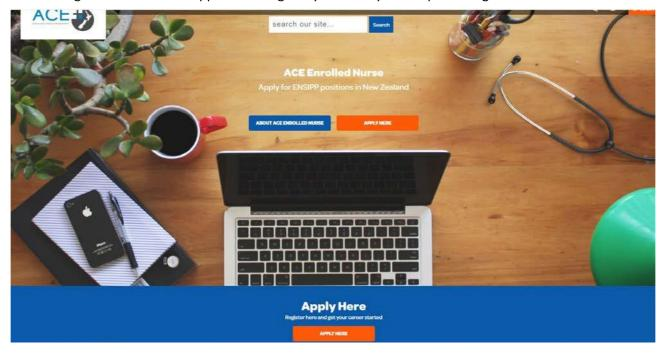




Register and Create your Profile

Before you can commence your application you must first register within the site and create a profile. The information held within your profile (email address, contact numbers, postal/residential addresses etc.) can be updated at any time, even when applications have closed!

- Visit http://en.acenz.net.nz
- Register as a new ACE applicant or log in if you already have a profile registered



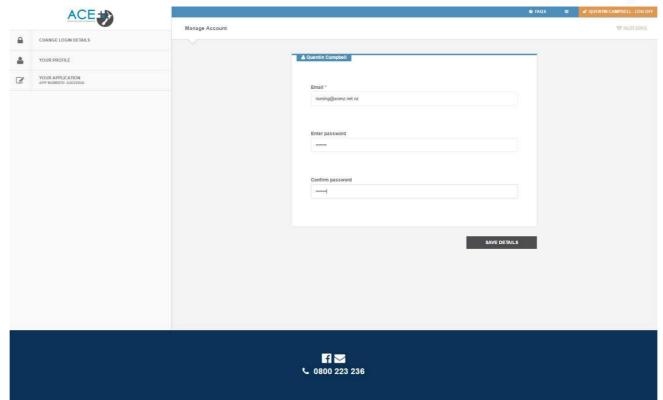
Register

To register a profile with ACE you will need to create a unique username and email address. Note that as your email address is unique, should you forget your password you will be able to use your email address to access this again. Therefore, it is vital you use an email address which can be regularly accessed throughout the duration of the intake and ensure that this email address is correct as we receive a high number of applications from candidates who make mistakes when entering their email address.

ACE recommends that you DO NOT use your student emails as part of your registration. Remember this is a professional application, your contact details are your responsibility.

If you have any issues logging in or lose your username, please contact the ACE Centre on **0800 223 236**.





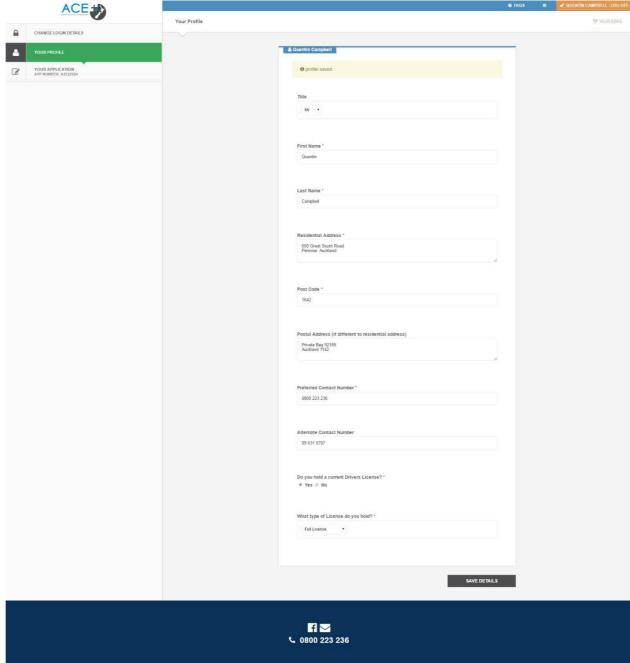
Create Profile

Once you have registered you will need to enter your profile information. Remember the information held within your profile (email address, contact numbers, postal/residential addresses etc.) can be updated at any time, even when applications have closed!

While we do capture postal and residential addresses, due to the tight timeframes, our requirement is to be able to communicate with everyone electronically and therefore it is vital you ensure your email address is always up to date.

Your preferred contact phone number should be a number that you can be reached, or a message left, during normal business hours of 8am to 4.30pm.





Start Your Application

Once you have registered and created your profile you will be able to start your ACE application. There is no submit button for the ACE process, provided your application status is complete at the time applications close it will progress to the next stage of the process.

Your ACE application is made up of the following nine sections, these sections appear down the left hand side of your page once you have commenced your ACE application.

Quick Tip: Once logged into your application you can easily identify which sections are complete and which sections still need to be completed. The navigation panel on the left hand side of your screen will show next to the section if it is incomplete and if the section is complete.



Eligibility for ACE Enrolled Nurse

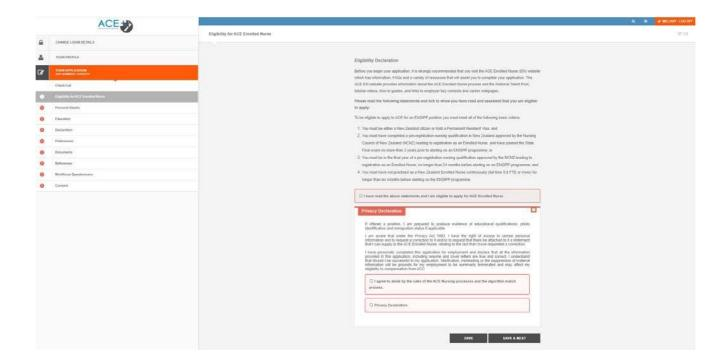
This section includes your eligibility and privacy declarations. Note that if you do not meet the <u>eligibility criteria</u> your application will not be able to be deemed complete. Applicants in this position should approach employers directly. Details of the key contact people at each employer can be found in the <u>Employer Information</u> section of the <u>ACE EN Website</u>.

To be eligible to apply to ACE for an ENSIPP position you must meet all of the following basic criteria

- 1. You must be either a New Zealand citizen or hold a Permanent Resident Visa; and
- 2. You must have completed a pre-registration nursing qualification in New Zealand approved by the Nursing Council of New Zealand (NCNZ) leading to registration as an Enrolled Nurse, and have passed the State Final exam no more than 2 years prior to starting on an ENSIPP programme; or
- 3. You must be in the final year of a pre-registration nursing qualification approved by the NCNZ leading to registration as an Enrolled Nurse, no longer than 24 months before starting on an ENSIPP programme; and
- 4. You must have not practised as a New Zealand Enrolled Nurse continuously (full time 0.8 FTE or more) for longer than six months before starting on the ENSIPP programme.

Graduates that do not meet these basic ACE criteria should apply directly to individual employers for private positions. We recommend checking the Job Search page on the Kiwi Health Jobs website as a first point to see which employers may be looking for enrolled nurses and also by checking the career web pages of each DHB.

For further information about Permanent Resident Visa's please click here.





Personal Details

This section contains questions relating to citizenship and immigration status and whether you will be available for employment immediately after applications close. This section also asks whether you have applied to ACE previously. For ACE EN, you only need to apply once as after completing your application your application will then be moved into the National Talent Pool until you either gain employment, withdraw or are exited due to becoming ineligible.

You must enter your legal name which appears on your passport, birth or marriage certificates. Name changes by deed poll must be a certified document which must be saved together with either your passport, drivers license or full birth certificate.

Please note that to be eligible to apply through the ACE programme you are required to be either a New Zealand citizen or have been granted a permanent resident visa by New Zealand Immigration

We will need to verify your citizenship and immigration status (even if you are a New Zealand Citizen) and are required to view certified copies of the relevant documents.

New Zealand Citizens: The photo page of a New Zealand Passport plus New Zealand Tertiary Student Identification Card or New Zealand Driver's License. For New Zealand Citizens in lieu of a New Zealand Passport or New Zealand Driver's License, ACE will accept a New Zealand Citizenship Certificate or New Zealand Full Birth Certificate that is issued on or after 1 January 1998 and that carries a unique identification number.

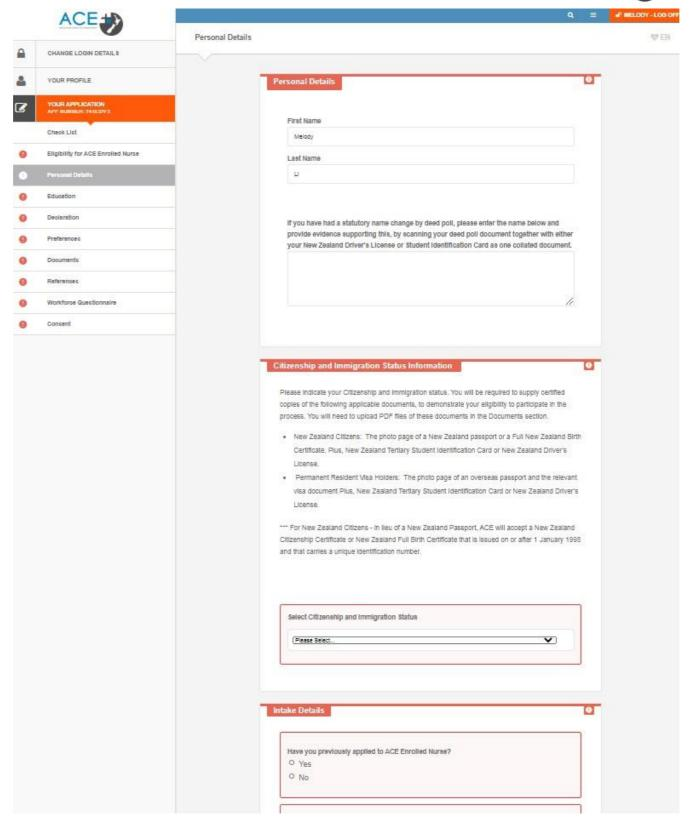
Permanent Resident Visa or Returning Resident Visa Holders: The photo page of an Overseas Passport plus the relevant Visa Document plus New Zealand Tertiary Student Identification Card or New Zealand Driver's License.

Bear in mind that it is imperative that your citizenship and immigration status documents are certified by one of the parties outlined below.

Who can certify documents?

- Justice of the Peace
- Lawyer
- Court Registrar
- Police Officer

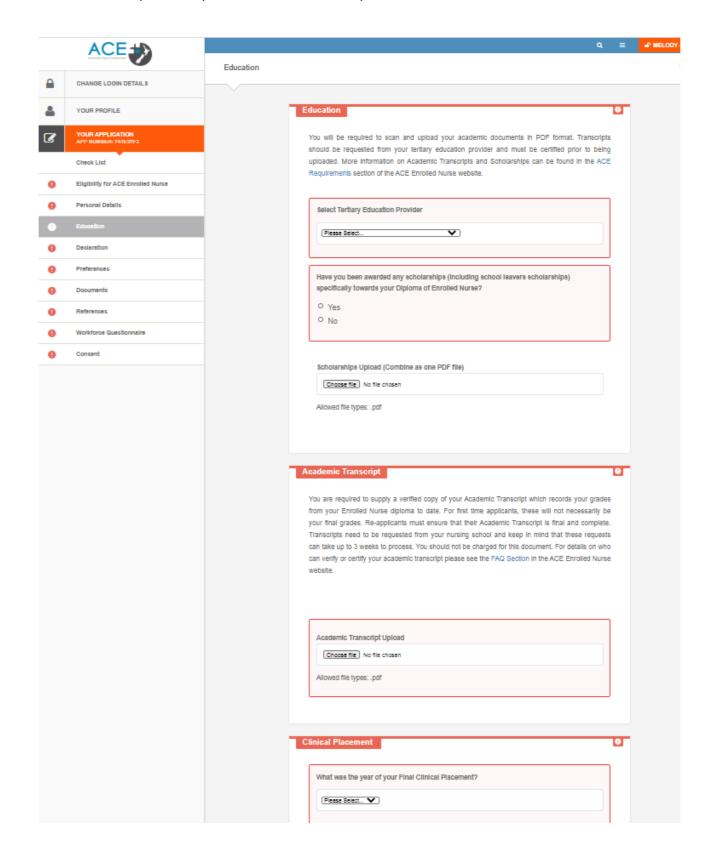






Education

Select the tertiary institute you attended from the drop-down list.





Academic Transcripts

You will be required to submit your full academic transcript up to the date that you apply to ACE. These must be requested from the nursing school and verified by your tertiary institute. Be prepared, and request these from student services early, as it can take up to two weeks to process those.

Clinical Placement

Please select what year you completed your Final Clinical Placement as well as the employer (DHB) and what practice setting you completed your Final Clinical Placement in. Please enter the area of practice, do not enter just the ward information. Potential employers want to know which clinical setting you concentrated on in your final placement.

Finally, please select when you sat your state final. Remember that you will need to have gained registration before applying to the ENSIPP programme as applicants must be employment ready by the time applications close.

Clinical Experience

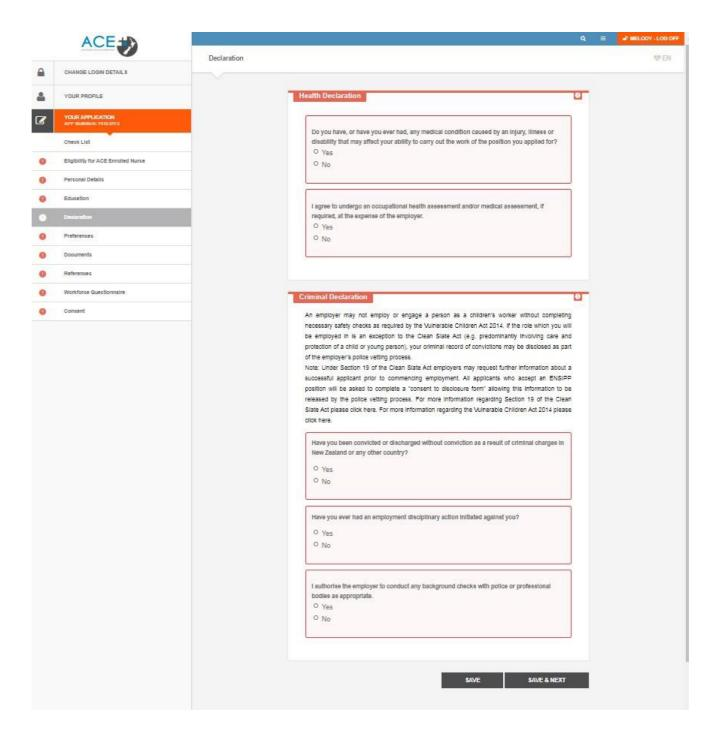
Please indicate if you have had any experience as an Enrolled Nurse (EN) and if so, how many months experience you will have by the time this entry point closes. To clarify, if you have collectively worked more than six months full time as an EN before starting on the ENSIPP programme you will not be eligible to apply via ACE.



Declaration

The completion and agreement with all parts of the Declaration section is mandatory. Health and criminal history declarations are declarations only, you don't need to provide any supporting evidence, it's just a place where you mention whether you have anything to declare or not, and if so, what it is. Also, ensure you disclose ANYTHING you can think of. If the employer sees you've declared something very minor they'll just ignore it, however if they later find out that you had failed to declare something, this could result in your offer being revoked. So if you're not sure whether you need to declare something or not...just declare it to be safe.

FYI, minor traffic infringements don't appear on a criminal history check. For health declarations, you just need to mention anything that could potentially have an impact on your ability to perform the duties required of an Enrolled Nurse. Be aware that most employers do perform criminal history checks and extended checks under the Children's Act 2014 as part of their own HR processes.





ACE Preferences

As part of your application you'll also nominate up to 5 employers and Practice settings as well as input the details for your 2 referees. It is essential that you have one **Clinical Tutor** and one **Nurse Preceptor** reference from your **final placement**. ACE will not accept an employment reference for example. A Clinical Tutor is the person from your nursing school who supervises your placement, while the Preceptor is the person from the hospital or place of work that supervises your placement.

Employer Preferences

Once your application is complete and you are moved into the National Talent Pool, all participating employers will be able to view your application. Employers will contact applicants directly to offer interviews and for final employment offers. Thus, you may be contacted by employers other than the ones you have ranked as a preference and it is up to you to decide whether you'd like to progress with the interview/selection process.

You may also be offered interviews/final employment offers simultaneously by different employers and again it will be your choice as to who you would like to accept the offer from.

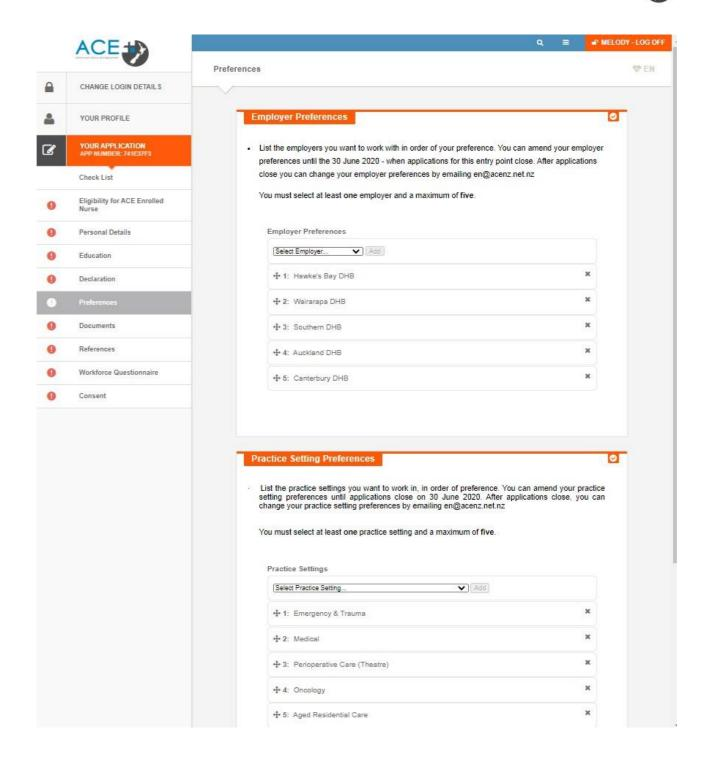
Please remember that after your application is moved into the talent pool, the employers are responsible for the interview and selection process and ACE has no further involvement with your application except to check whether you still meet the eligibility criteria. Thus, if you have any questions about why you weren't offered an interview or were shortlisted etc it is best to contact the employers directly. Their contact details are on the Employer Information tab on the EN website.

Practice Settings

Once you have chosen your preference of employer you will need to select up to 5 practice settings or areas of specialist practice. The 16 practice settings that are available have been nationally agreed by key ACE stakeholders, however, you may find that what you can select can seem restrictive. If there are subspecialties you know you would like to practice in, for example, please highlight this in your cover letter as employers pay close attention to your cover letter for information regarding your practice setting preferences. Although you can only rank 5 practice setting specialties and all your preferred employers can see your practice setting preferences, you can still cater your cover letter to be specific for each employer, so BE SPECIFIC!!!! Outline in your cover letter exactly what practice setting you are ideally hoping for within that employer! Remember, there may be some differences across the 5 employers you have selected in terms of which Practice Setting specialties they have vacancies in.

For each employer selected, you should make every effort to include in full the reasons why you have chosen the set of Practice settings and why you have set these in your order of 1/2/3/4/5. Employers will be able to see your choices of specialty in the order you have selected them. If you are highly focused on gaining a position in your first chosen specialty area, you should say so. If you would be happy working in any one of your 5 choices, again you should note that in your cover letters. If you seek further clarification, please contact your ENSIPP coordinator and ask about aligning the ACE practice settings to any sub specialties that you want to consider. After applications close you can no longer change your practice setting preferences. So remember to talk about this in depth at interview stage as if you have changed your mind you can talk to them at interview stage about what positions they have available in their organisation.







Documentation

In terms of the documents you need to provide, some of these need to be certified and some don't. Here is a list of who can verify your documents...

- Justice of the Peace
- Lawyer
- Police Officer
- Court Registrar

Identification and Citizenship Documents

Identification and citizenship documents are a legal requirement and must be certified. If these are not certified, this will impact your application.

You will need to provide certified copies of one full set of identification documents to meet the citizenship and identification requirements. If you have had a statutory name change by deed poll, please provide the proof by scanning this document with your Driver's License or Student Identification Card (This must be scanned as one PDF).

New Zealand Citizens: The photo page of a New Zealand Passport plus New Zealand Tertiary Student Identification Card or New Zealand Driver's License. For New Zealand Citizens in lieu of a New Zealand Passport or New Zealand Driver's License, ACE will accept a New Zealand Citizenship Certificate or New Zealand Full Birth Certificate that is issued on or after 1 January 1998 and that carries a unique identification number.

Permanent Resident Visa or Returning Resident Visa Holders: The photo page of an Overseas Passport plus the relevant Visa Document plus New Zealand Tertiary Student Identification Card or New Zealand Driver's License.

Academic Transcripts

You will be required to submit your full academic transcript up to the date that you apply to ACE. These must be requested from the nursing school and verified by your tertiary institute. Be prepared, and request these from student services early, as it can take up to two weeks to process those.

Cover Letters

When submitting your cover letters, you have two options. You can either submit one cover letter which all employers will be able to see, or, you can write separate cover letters for each of the employers that you have ranked.

Writing separate cover letters is the best option! It allows you to customise your cover letter specifically to an employer.

Cover letter templates specific for the ACE process can be found in the <u>ACE EN Resources</u> section of our website.

When addressing your cover Letters, remember to triple check who you've addressed them to. Remember to be sure you've put the correct employer ENSIPP coordinators name at the top of the letter. AND...make sure you've attached the right cover letter into the right employer upload slot.

You will see in the application website that once you've ranked your (up to) 5 employers you will then have up to 5 separate cover letter upload slots available for those 5 employers. Just make sure you attach the right letter to the right employer, for example, Waikato DHB do NOT want to know why you really want to work at Auckland DHB!



You should include

- Brief Introduction
- Brief summary of your skills and abilities
- Your main reasons for choosing each employer
- Your practice setting/sub-specialty preferences BE SPECIFIC!
- Finally, include any other details that you think are relevant to your application for an ENSIPP position

A cover letter should not read longer than one A4 sized paper. Employers want to know WHY you are interested in an ENSIPP position in that organisation and what you can offer them. You should first note your main reasons for choosing that employer as one of your preferred places to work. Note that employers cannot see the order in which you ranked them. You can also use your cover letters to specify your true practice setting preferences. Although employers can't see your employer preferences, they CAN see your practice setting preferences. You can clarify in your cover letters what your nursing philosophy is and your passion for your chosen practice. Each DHB will offer different practice settings from what we advertise on our ACE websites. Our advice to you is to visit the DHB websites and contact the ENSIPP coordinators for this information.

CV or Resume

Applicants are required to supply an up to date Resume (CV) as part of their ACE application. A Resume Template is available for download, however applicants are encouraged to develop their own format and style of document. Note that CVs need to be created and saved as PDFs in order to be uploaded to your ACE application. If you do not have a PDF converter on your personal laptop, you might find that the common computers at your tertiary institute will have them, there are also others available online, just google them. ACE will only accept PDF copies of all of your documents because it guarantees that each employer can open and view your documents.

A Resume Template is available for download in the <u>ACE EN Resources</u> section of this website and also in the documents section of your ACE application.

General Resume Advice

- Ensure that your resumes and cover letters are clear, succinct and properly structured.
- Maximum 3 pages for resumes.
- Maximum 1 page for each cover letter.
- Make sure that you communicate your nursing philosophy, short to mid-term clinical aspirations and make it clear why you have selected the areas of specialty in your application.
- Research your employers! Go to their career webpages and gain an insight into their culture, what EN positions they currently have on offer and make it absolutely clear why you want to work for each employer that you're applying to.
- Ensure that your resumes and cover letters are free of spelling errors and grammar mistakes. Have a friend or a colleague proof read your documents!
- You only have one chance to impress nurse managers, coordinators, educators, preceptors, ACNM's and other clinical or HR staff members.



Resume (CV) Upload Upload your current CV in PDF format. A template is available as a guide and can be found at the top of this page. There are a range of online resources with guidance about how to create a functional CV. You may want to consider seeking support from the careers advisors at your tertiary education provider - this is usually a free service. We recommend that you visit careers.govt.nz for advice about creating CVs and cover letters. You can click here for some practical advice specifically designed for health professionals in New Zealand. For more information about CVs, consult the ACE website. Curriculum Vitae (Resume) Choose file No file chosen Allowed file types: .pdf Cover Letter Upload Upload your cover letter(s) in PDF format. A template is available as a guide and can be found at the top of the page. It is mandatory to upload at least one cover letter. You can submit a single cover letter to address all your preferred employers or you can upload a different cover letter for each preferred employer. You can find the contact information of ENSIPP Coordinators who you should be addressing your application to, in the Employers Section of the ACE Enrolled Nurse website. For more information please check out the FAQ Section.

Allowed file types: .pdf
Covering Letter (Apply to All Employers)

Choose file No file chosen

Covering Letter Hawke's Bay DHB

Choose file No file chosen

Covering Letter Counties Manukau DHB

Choose file No file chosen

Please indicate your citizenship and immigration status. You will be required to supply certified copies of the following applicable documents, to demonstrate your eligibility to participate in the process. You will need to upload PDF files of these documents in the Documents section. New Zealand Citizens: The photo page of a New Zealand passport or a Full New Zealand Birth Certificate. Plus, New Zealand Tertiary Student Identification Card or New Zealand Driver's



Referee Reports

The reference section of your application will most likely be the most stressful part when completing your application; however that is not to say that this is the most important aspect that employers consider when assessing your application. Feedback that we receive from employers indicates that interviews are the most important aspect of your entire application.

Your referee reports are critical to your application. You will need to plan in advance who you will select as your Clinical Tutor referee and your Nurse Preceptor referee. You will want to have the following information ready by the first day that applications open for each intake...

- Referee's Full Name
- Contact Phone Number
- Email Address

One of your referees must be a Clinical Tutor from your nursing school or tertiary provider and the other must be a Nurse Preceptor employed by the organisation where you completed your final clinical placement. ACE strongly suggests you speak with your referees prior to nominating them within the ACE system. Both references must have been requested and completed via the ACE system within the four weeks that applications are open in order for your application to be deemed complete and to progress to the next stage of the process. If you are experiencing difficulty getting in touch with your referees, or your referees are not completing your references, please contact the ACE centre on **0800 223 236**.



Reference 1			
Referee Name			
Designation			
Please Select			*]
Phone			
Email			
D 4 Farail			
Repeat Email			
SEND REFERENCE REC	QUEST		
Reference 2	QUEST		
Reference 2	QUEST		
Reference 2 Referee Name	QUEST		
Reference 2 Referee Name	QUEST		•
Reference 2 Referee Name Designation Please Select	QUEST		•
Reference 2 Referee Name Designation Please Select	QUEST		
Reference 2 Referee Name Designation	QUEST		
Reference 2 Referee Name Designation Please Select Phone	QUEST		
Reference 2 Referee Name Designation Please Select Phone	QUEST		



Complete each reference detail one by one. Once you have completed the details for Reference One, click the send reference request button and then do exactly the same for reference two. An automated email will then be sent to the referee's email address that you have entered and your referee will receive a unique link ID which they will click, complete and send the reference for you. If the email address is incorrect in any way, your referee will not receive the email request. It is your responsibility to input this information correctly. Please note, even if the ACE system says the Reference has been "sent successfully" if you have inputted the wrong email your referee will not receive the reference form. Thus, it is recommended for you to double check your referee's email address, especially the domain name to ensure that it is correct.

Reference 1 Reference sent successfully!		
Reference 2		
Referee Name		
Designation		
Please Select	•	
Phone		
Email		
Repeat Email		
SEND REFERENCE REQUEST		



Submit

After you have submitted your reference details, you will be able to edit or delete reference requests during the application period. If you delete a reference request to a Tutor or Preceptor, you MUST contact them in advance to let them know. You will want to gain a commitment from your referees about when they will complete and submit the referee report form for you. It is important that you understand that your application will only show as complete in the referee section only when both of your referees have completed and electronically submitted your referee report to ACE. You can check this status periodically simply by logging into your profile.

Reference 1 Name Melody Li Designation Clinical Tutor Phone 0800 223 236 Email en@acenz.net.nz Status Completed Friday, 12 June 2020 Reference 2 Name Melody Li Designation Nursing Preceptor 0800 223 236 Email en@acenz.net.nz Status Incomplete EDIT REFERENCE REQUEST DELETE REFERENCE REQUEST



Standardised Reference Check Form

We use a standardised reference check form. Questions are divided into the four competencies; professional responsibility, management of nursing care, interpersonal relationship and interprofessional relationships and these questions were constructed by the DoN's. Each question is graded on a likert scale of 1-5 across nationally agreed ratings of performance for an Enrolled Nurse student by the end of training. Each employer evaluates your referee report card in alignment with their own local selection criteria and processes. Some employers for example put great weight on your referee report score; others don't look at reference scores at all.

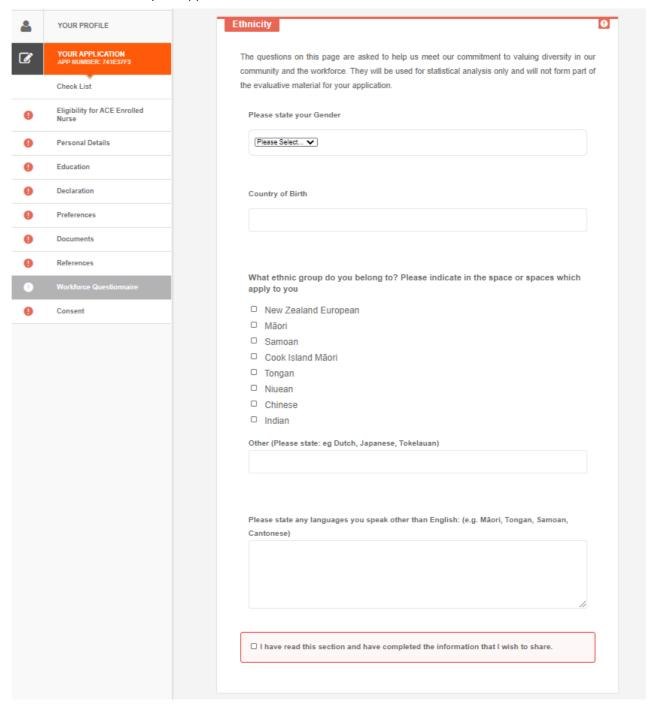
Each competency section is made up of a number of questions that the referee will score on a scale of one to five. This scale is based on the idea that an Enrolled Nurst student by the end of training is expected to sit at about a 3, as a score of 3 is considered performing at the level expected of n Enrolled Nurse student. A score of 5 on the other hand means "exceptional performance for an Enrolled Nurse student".

	Concerns about performance	Performance expected to improve	3 Performing at expected level	4 Exceeding expectations	5 Exceptional	N/O Not Observed
rofessional knowledge (knowledge of professional esponsibilities, policy, legal aspects understanding of inrolled Nurse role)	0	0	0	0	0	0
Reliability (demonstrates punctuality, reliability, honesty, ulfils obligations, meets deadlines)	0	0	0	0	0	0
elf-awareness (accurate assessment of own skills & nowledge and actively seeks feedback & assistance to nprove)	0	0	0	0	0	0
fork organisation (organises and prioritises nursing practice n an effective manner, works under pressure)	0	0	0	0	0	0
Villingness to learn (self directed learner, able to pick up new echnical and nursing practice skills)	0	0	0	0	0	0
ase comment on the scores you have given this applica	nt for the secti	on above				



Workforce Questionnaire

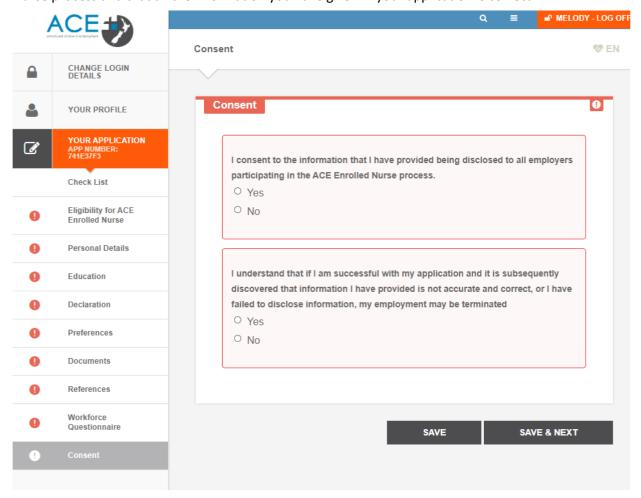
The questions on this page are asked to help us meet our commitment to valuing diversity in our community and the workforce. They will be used for statistical analysis only and will not form part of the evaluative material for your application.





Consent

Provide your consent for your information to be disclosed to all employers participating in the ACE Enrolled Nurse process and that all the information you have given in your application is correct.



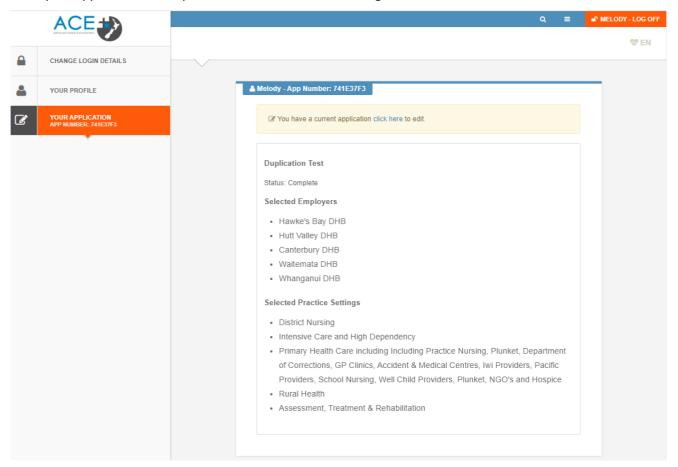


Complete Application

Once, and only once your referees have both returned their electronic referere report forms, will your application have the status complete. ACE will send reminders to any referees with incomplete forms only during the last 5 days that the intake is open.

ACE recommends that you speak with your referees prior to nominating them within the ACE system. Both references must be requested, completed and returned via the ACE system within the four weeks that applications are open in order for your application to be deemed complete and to progress to the next stage of the process. If you are experiencing difficulty getting in touch with your referees, or your referees are not completing your references, please contact the ACE centre on **0800 223 236**.

Once your application is complete it will look like the following screenshot.





Part Three: What Happens After Applications Close

After applications close, provided your application checklist is complete, your application will automatically be submitted to ACE.

- ✓ ACE assesses all "complete" applications based on a nationally agreed set of criteria.
- ✓ ACE moves all completed and audited applications into the EN National Talent Pool
- ✓ Employers assess applicants in the National Talent Pool according to their own criteria in order to shortlist applicants.
- ✓ Employers then invite short-listed applicants to participate in an interview or assessment centre where they further assess applicants according to their own criteria.
- ✓ Based on their assessment, employers then liase directly with applicants to extend job offers
- ✓ Employers will notify ACE of any appliants who accept job offers and these applicants will then be removed from the talent pool
- ✓ Applicants who are not given offers will remain in the talent pool until they are not able to meet the eligibility criteria

Employer Interviews and Selection

When an employer has ENSIPP positions available, they will then access the National Talent Pool and liase directly with applicants in the Talent Pool. Employers are responsible for determining the number of positions available, undertaking interviews, conducting the selection process, making employment decisions, Each employer is entirely responsible for this process in their organisation and each employer may perform this process differently. Be aware that **ACE** is not involved with this step of the process. As such, any queries relating to this period should be directed to the ENSIPP coordinators at the employers applicants have applied to.

- 1. Employer interviews: Employers interview graduates. Note that each employer runs their own process and interviews may therefore occur at any time while the applicant is in the talent pool.
- 2. Applicants may re-order their preferred employers if they wish: Based on information applicants receive during their interview, ACE recognises that applicants may wish to change the order in which they have preferenced their employers or for personal reasons. Applicants can email en@acenz.net.nz to request for a change to their employer preferences after applications close.

Employers will use the contact information you provide in your ACE application to contact you for these interviews. Ensure your contact details are kept up to date. Remember, you can update your profile (including your contact details) even when applications have closed by logging into your profile. When interviewing it is a good idea to discuss with the employer their available specialties and the support offered for new graduate Enrolled Nurses, that way applicants can make a more informed decision regarding how best to order their preferred employers. Employers may conduct interviews as soon as the talent pool opens or much later depending on their availability of ENSIPP positions. This is not a reflection on the applicant! Employers may interview differently. Some may hold panel interviews and others may hold one-on-one interviews while larger employers may choose to run an assessment centre to consider all of their applicants.

ACE are not involved in the employers short-listing process so we can't tell you why you've not been invited to interview but your friend for example has. If you have questions during interview stage you will need to direct these to the ENSIPP coordinators at the DHB. Their details are on our ACE website.

Each employer has a different interview format. This is because employers run their interviewing process their own way and ACE are not privy to the individual processes of each employer. So be prepared that different employers may ask slightly different questions etc. So if your friend comes back and fills you in on everything they asked at interview, bear in mind they may ask very different questions at your interview.

Before your interview, always be prepared and expect the unexpected. Ask the interviewer about their vacancies and specialties FIRST. That way you know what their vacancies are BEFORE you tell THEM what specialties you really want. Remember that an employer can NOT ask you what other employers you have ranked or where you have ranked them in your preference order. Be conscious of your attire. We have



heard of many applicants showing up to interviews with bare feet, hoodies, shorts and jandals. Please remember this is a PROFESSIONAL interview. You don't need to go and hire a suit for it, but do dress professionally. Be on time! You can pretty much guarantee that if you're late for your interview...you won't get the job! Make sure you're prepared. It's as much an opportunity for you to ask them questions as it is for them to ask you. Remember, there is a wide variety of resources online to assist you with job interview techniques but first, your tertiary provider will have access to career coaches who have access to a wide range of tools to help you to become an expert.

Once interviews are completed, employers will send out offers to applicants. Offers are made and sent out at the discretion of the employer, so applicants should liaise with employers directly if they have any questions. Applicants should also make sure they accept or decline an offer within the deadline set by employers.

After an applicant accepts an offer, the employers will then notify ACE and the applicant will then be removed from the National Talent Pool. Applicants who have gained employment as an Enrolled Nurse outside of the ACE process should also inform ACE so that their applications may be removed from the National Talent Pool and they won't be contacted by employers who think they are still looking for an ENSIPP position. Applicants will remain in the National Talent Pool until they either accept an offer or are withdrawn due to being employed externally or no longer meet the eligibility criteria.

Useful Links & Information

Contact ACE on **0800 223 236** or email nor.en@tewhatuora.govt.nz

ACE EN Website
Eligibility for ACE Enrolled Nurse
Employer Information
ACE Enrolled Nurse Process Overview
ACE EN Resources
ACE FAQs